

Small Business Liaison

kelly.markham@dot.ca.gov

213.897.0891

dot.ca.gov/d7



Small Business Outreach Program

Purpose

Increase participation of SB, DVBE and DBE firms in federal and state contracting and procurement.





- Presentations
- One-On-One Counseling
- Small Business Councils
- Meet the Buyers
- DBE Supportive Services

- Pre-Bid Meetings
- Contract Outreach
- Meet the Primes
- Small Business Expos
- Calmentor
- Training Workshops



DBE Supportive Services



www.dbess.org

DBE Certification
Business Plans
Strategic Planning
Labor Compliance
Contract Funding
DIR Registration
Certified Payroll

Proposal Writing
Entity Registrations
Costing
Financial Analysis
Marketing
Capabilities Statements
Opportunity Sourcing

- Existing or potential DBE
- Located in service area
- Product/service Caltrans needs









Certifications + Goals

Small Business (and SB-PW)

25% goal

Disabled Veteran Business Enterprise

5% goal

Disadvantaged Business Enterprise

17.6% goal



Certifications + Goals



DBE FEDERAL funding

- Certification through OBEO
- 5,105 certified businesses

project-specific



SB DVBE STATE funding

- Certification through DGS
- 17,670 certified businesses

SB is NOT project-specific



Why Get Certified?

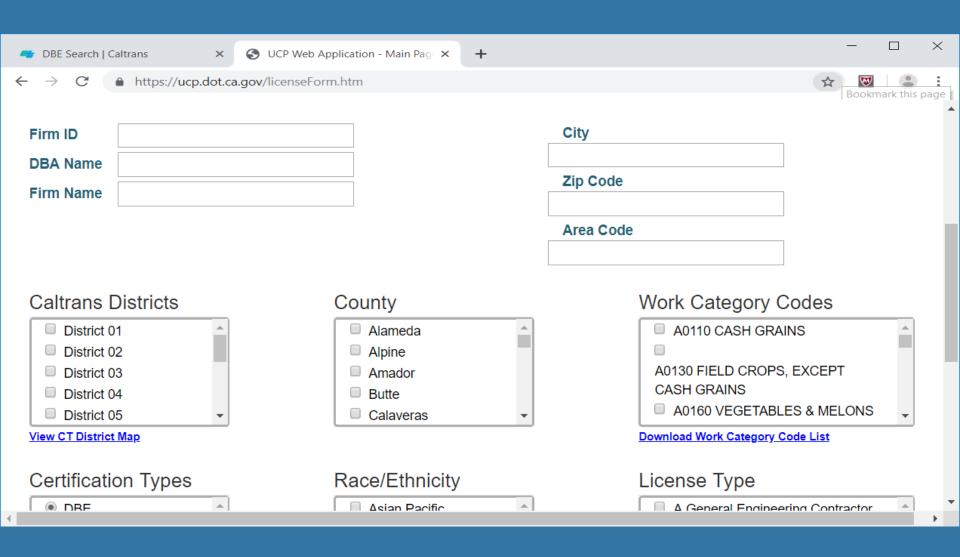
DBE Benefits

- Expands opportunities on federally assisted contracts
- Networking opportunities
- Recognized by public agencies, private companies
- CUCP database listing



DBE Certification





Why Get Certified?

SB/DVBE Benefits

- > 5% bid preference
- Prompt payment
- **► SB/DVBE** option
- SB/DVBE database listing



SB/DVBE Certification

caleprocure.ca.gov





Current Utilization

District 7

© SB: 50.7%

DVBE: 3.2%

© DBE: 31.1%

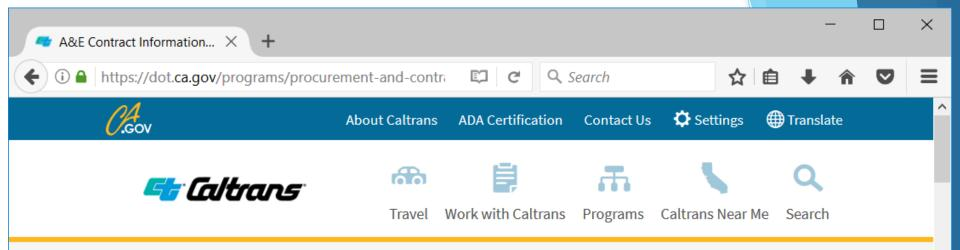
Statewide

SB: 32.1%

DVBE: 3.5%

DBE: 16.6%





Home Programs Procurement and Contracts (DPAC) A&E Contract Information

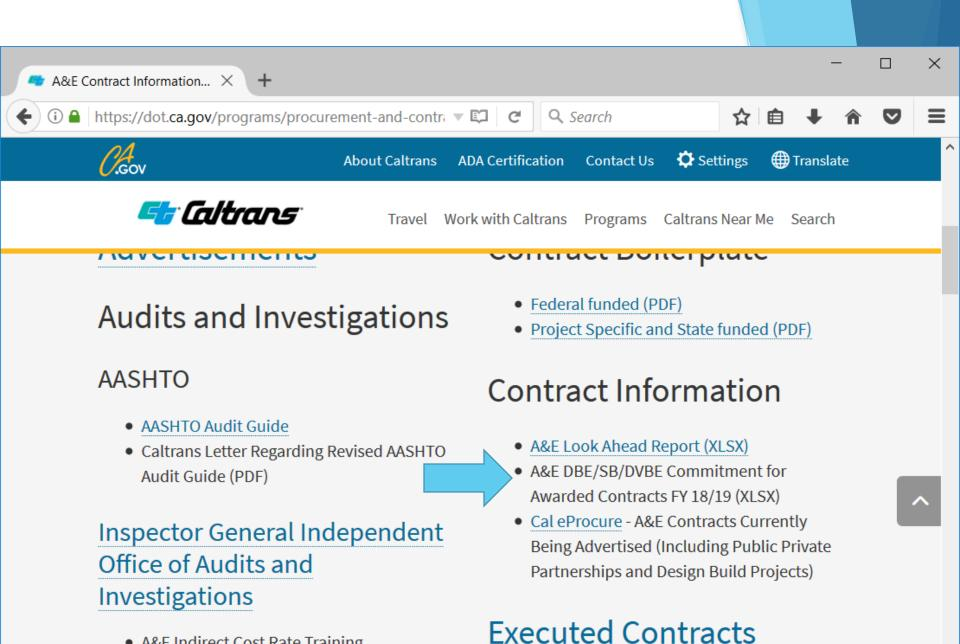
A&E Contract Information

Welcome to the Caltrans Architectural and Engineering (A&E) Contracts web page. This page offers links to documents and other information to assist consultants.

Effective July 1, 2019, in accordance with <u>Section 508 of the Rehabilitation Act</u>, Caltrans launched an improved website to deliver enhanced digital accessibility. To meet electronic and information technology standards, some documents may no longer be available for download.

For inquiries related to page content or available documents contact <u>A&E Customer Service</u>.

Be informed of updates to our website - Subscribe to our email notification service.



A&E Indirect Cost Rate Training

A & E DBE/SB/DVBE Commitment Report for Awarded Contracts 04/18/19

18/19 FISCAL YEAR

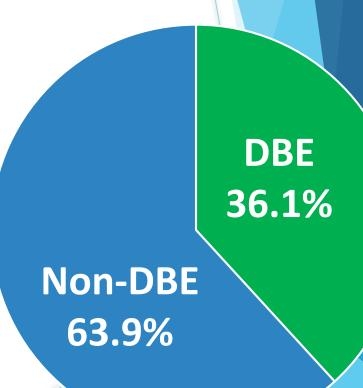
Prince Prince Contract Type Description Descript												
Number Printer Contract Printer Contract Printer Contract Printer Contract Printer Contract Printer Contract Contra	FEDERAL FUNDED											
SADICIDED Personal Principage Research Group, Inc. Contraction Engineering Services - Delta (2.2.) Personal Principage P	101000000000000000000000000000000000000	Prime	Contract Type	100000000000000000000000000000000000000		101010000000000000000000000000000000000		DBE Commitment		Total Commitment		
SAI 1921 Parcent Transportation Group, Inc. Control(colin Inspection Services—Del 1,1,2,N) Orifice System \$15,880,000,000 1,0,00% 5,380,000,000 1,0,00% 5,380,000,000 1,0,00% 5,380,000,000 1,0,00% 5,380,000,000 1,0,00% 5,380,000,000 1,0,00% 5,380,000,000 1,0,00% 5,380,000,000 1,0,00% 5,380,000,000 1,0,00% 5,380,000,000 1,0,00% 5,300,000,000 1,0,00% 5,300,000,000 1,0,00% 5,300,000,000 1,0,00% 5,300,000,000 1,0,00% 5,300,000,000 1,0,00% 5,300,000,000 1,0,00% 5,300,000,000 1,0,00% 5,300,000,000 1,0,00% 5,300,000,000 1,0,00% 5,300,000,000 1,0,00% 5,300,000,000 1,0,00% 5,300,000,000 1,0,00% 5,300,000,000 1,0,00% 5,300,000,000 1,0,00% 5,300,000,000 1,0,00% 5,300,000,000 1,0,00% 5,300,000,000 1,0,00% 5,300,000,000 1,0,00% 5,300,000,000 1,0,00% 5,300,000,000 1,0,00% 5,300,000,000 1,0,00% 5,300,000,000 1,0,00% 5,300,000,000 1,0,00% 5,300,000,000 1,0,00% 5,300,000,000 1,0,00% 5,300,000,000 1,0,00% 5,300,000,000 1,0,00% 5,300,000,000 1,0,00% 5,300,000,000 1,0,00% 5,300,000,000 1,0,00% 5,300,000,000 1,0,00% 5,300,000,000 1,0,00% 5,300,000,000 1,0,00% 5,300,000,000 1,0,00% 5,300,000,000 1,0,00% 5,300,000,000 1,0,00% 5,300,000,000 1,0,00% 5,300,000,000 1,0,00% 5,300,000,000 1,0,00% 5,300,000,000 1,0,00% 5,300,000,000 1,0,00% 5,300,000,000 1,0,00% 5,300,000,000 1,0,00% 5,300,000,000 1,0,00% 5,300,000,000 1,0,00% 5,300,000,000 1,0,00% 5,300,000,000 1,0,00% 5,300,000,000 1,0,00% 5,300,000,000 1,0,00% 5,300,000,000 1,0,00% 5,300,000,000 1,0,00% 5,300,000,000 1,0,00% 5,300,000,000 1,0,00% 5,300,000,000 1,0,00% 5,300,000,000 1,0,00% 5,300,000,000 1,0,00% 5,300,000,000 1,0,00% 5,300,000,000 1,0,00% 5,300,000,000 1,0,00% 5,300,000,000 1,0,00% 5,300,000,000 1,0,00% 5,300,000,000 1,0,00% 5,300,000,000 1,0,00% 5,300,000,000 1,0,00% 5,	06A2441	Parsons Transportation Group, Inc.	Environmental Generalist Services	07/03/18	3 years	\$12,000,000.00	12.00%	13.50%	\$1,620,000.00	13.50%	\$1,620,000.00	
12A1736 Contraction Engineering Services 0779978 3 years \$5,000,000 1,095 5,009 \$3,500,000 0.095 \$10,000 0.005 0.005 0.005 0.005 0.005 0.005 0.005 0.005 0.005 0.005 0.005 0.005 0.005 0.005 0.005 0.005 0.005 0.005 0.005 0.005 0.005 0.005 0.005 0.005 0.005 0.005 0.005 0.005 0.005 0.005 0.005 0.005 0.005 0.005 0.005 0.005 0.005 0.005 0.005 0.005 0.005 0.005 0.005 0.005 0.005 0.005 0.005 0.005 0.005 0.005 0.005 0.005 0.005 0.005 0.005 0.005 0.005 0.005 0.005 0.005 0.005 0.005 0.005 0.005 0.005 0.005 0.005 0.005 0.005 0.005 0.005 0.005 0.005 0.005 0.005 0.005 0.005 0.005 0.005 0.005 0.005 0.005 0.005 0.005 0.005 0.005 0.005 0.005 0.005 0.005 0.005 0.005 0.005 0.005 0.005 0.005 0.005 0.005 0.005 0.005 0.005 0.005 0.005 0.005 0.005 0.005 0.005 0.005 0.005 0.005 0.005 0.005 0.005 0.005 0.005 0.005 0.005 0.005 0.005 0.005 0.005 0.005 0.005 0.005 0.005 0.005 0.005 0.005 0.005 0.005 0.005 0.005 0.005 0.005 0.005 0.005 0.005 0.005 0.005 0.005 0.005 0.005 0.005 0.005 0.005 0.005 0.005 0.005 0.005 0.005 0.005 0.005 0.005 0.005 0.005 0.005 0.005 0.005 0.005 0.005 0.005 0.005 0.005 0.005 0.005 0.005 0.005 0.005 0.005 0.005 0.005 0.005 0.005 0.005 0.005 0.005 0.005 0.005 0.005 0.005 0.005 0.005 0.005 0.005 0.005 0.005 0.005 0.005 0.005 0.005 0.005 0.005 0.005 0.005 0.005 0.005 0.005 0.005 0.005 0.005 0.005 0.005 0.005 0.005 0.005 0.005 0.005 0.005 0.005 0.005 0.005 0.005 0.005 0.005 0.005 0.005 0.005 0.005 0.005 0.005 0.005 0.005 0.005 0.005 0.005 0.005 0.005 0.005 0.005 0.005 0.005 0.005 0.005 0.005 0.005 0.005 0.005 0.005 0.005 0.005	09A0722	Far Western Anthropological Research Group, Inc.	Cultural Resource ServicesOlancha Cartago 4-Lane	07/13/18	5 years	\$5,000,000.00	10.00%	10.00%	\$500,000.00	10.00%	\$500,000.00	
SAD-1250 Abstraction Cest Estimating and Schreidung Services-Sitatevide 37/26/16 3years \$.000,000 1,00% \$100,000.00 5.00% \$100,000.00 5.00% \$100,000.00 5.00% \$100,000.00 5.00% \$100,000.00 5.00% \$100,000.00 5.00% \$100,000.00 5.00% \$100,000.00 5.00% \$100,000.00 5.00% \$100,000.00 5.00% \$100,000.00 5.00% \$100,000.00 5.00% \$100,000.00 5.00% \$100,000.00 5.00% \$100,000.00 5.00% \$100,000.00 5.00% \$100,000.00 5.00% \$100,000.00 5.00% \$100,000.00 5.00% \$100,000.00 5.00% \$100,000.00 5.00% \$100,000.00 5.00% \$100,000.00 5.00% \$100,000.00 5.00% \$100,000.00 5.00% \$100,000.00 5.00% \$100,000.00 5.00% \$100,000.00 5.00% \$100,000.00 5.00% \$100,000.00 5.00% \$100,000.00 5.00% \$100,000.00 5.00% \$100,000.00 5.00% \$100,000.00 5.00% \$100,000.00 5.00% \$100,000.00 5.00% \$100,000.00 5.00% \$100,000.00 5.00% \$100,000.00 5.00% \$100,000.00 5.00% \$100,000.00 5.00% \$100,000.00 5.00% \$100,000.00 5.00% \$100,000.00 5.00% \$100,000.00 5.00% \$100,000.00 5.00% \$100,000.00 5.00% \$100,000.00 5.00% \$100,000.00 5.00% \$100,000.00 5.00% \$100,000.00 5.00% \$100,000.00 5.00% \$100,000.00 5.00% \$100,000.00 5.00% \$100,000.00 5.00% \$100,000.00 5.00% \$100,000.00 5.00% \$100,000.00 5.00% \$100,000.00 5.00% \$100,000.00 5.00% \$100,000.00 5.00% \$100,000.00 5.00% \$100,000.00 5.00% \$100,000.00 5.00% \$100,000.00 5.00% \$100,000.00 5.00% \$100,000.00 5.00% \$100,000.00 5.00% \$100,000.00 5.00% \$100,000.00 5.00% \$100,000.00 5.00% \$100,000.00 5.00% \$100,000.00 5.00% \$100,000.00 5.00% \$100,000.00 5.00% \$100,000.00 5.00% \$100,000.00 5.00% \$100,000.00 5.00% \$100,000.00 5.00% \$100,000.00 5.00% \$100,000.00 5.00% \$100,000.00 5.00% \$100,000.00 5.00% \$100,000.00 5.00% \$100,000.00 5.00% \$100,000.00 5.00% \$100,000.00 5.00% \$100,000.00	59A1042	Parsons Transportation Group, Inc.	Construction Inspection ServicesDist. 1,2,3N	07/17/18	3 years	\$19,800,000.00	13.00%	20.00%	\$3,960,000.00	13.00%	\$3,960,000.00	
19.47479 Mark Thomas & Company, Inc.	12A1736	Fountainhead Consulting Corporation (DBE)	Construction Engineering Services	07/18/18	3 years	\$6,000,000.00	21.00%	61.00%	\$3,660,000.00	21.00%	\$3,660,000.00	
17.4.6.2	53A0215	Krebs Corporation	Cost Estimating and Scheduling Services-Statewide	07/26/18	3 years	\$2,000,000.00	1.00%	5.00%	\$100,000.00	5.00%	\$100,000.00	
GAAST28 Chaudmary & Associates m. (DBE) m. and Surveying Support Services 0001718 3 years \$8,500.000.00 10,00% 15,00% 531.50,000 57.50% 587.256.00 50.007.00 57.50% 587.256.00 50.007.00 57.50% 587.256.00 57.50% 587.256.00 57.50% 587.256.00 57.50% 587.256.00 57.50% 587.256.00 57.50% 587.256.00 57.50% 587.256.00 57.50% 587.256.00 57.50% 587.256.00 57.50% 587.256.00 57.50% 587.256.00 57.50% 587.256.00 57.50% 587.256.00 57.50% 587.256.00 57.50% 587.256.00 57.50% 587.256.00 57.50% 587.256.00 57.50% 587.256.00 57.50% 587.256.00 57.50% 587.256.00 57.50% 587.256.00 587.256.00 587.256.00 587.256.00 587.256.00 587.256.00 587.256.00 587.256.00 587.256.00 587.256.00 587.256.00 587.256.00 587.256.00 587.256.00 587.256.00 587.256.00 587.256.00 587.256.00 587.256.00 587.256.00 587.256.00 587.256.00 587.256.00 587.256.00 587.256.00 587.256.00 587.256.00 587.256.00 587.256.00 587.256.00 587.256.00 587.256.00 587.256.00 587.256.00 587.256.00 587.256.00 587.256.00 587.256.00 587.256.00 587.256.00 587.256.00 587.256.00 587.256.00 587.256.00 587.256.00 587.256.00 587.256.00 587.256.00 587.256.00 587.256.00 587.256.00 587.256.00 587.256.00 587.256.00 587.256.00 587.256.00 587.256.00 587.256.00 587.256.00 587.256.00 587.256.00 587.256.00 587.256.00 587.256.00 587.256.00 587.256.00 587.256.00 587.256.00 587.256.00 587.256.00 587.256.00 587.256.00 587.256.00 587.256.00 587.256.00 587.256.00 587.256.00 587.256.00 587.256.00 587.256.00 587.256.00 587.256.00 587.256.00 587.256.00 587.256.00 587.256.00 587.256.00 587.256.00 587.256.00 587.256.00 587.256.00 587.256.00 587.256.00 587.256.00 587.256.00 587.256.00 587.256.00 587.256.00 587.256.00 587.256.00 587.256.00 587.256.00 587.256.00 587.256.00 587.256.00 58	03A2780	Mark Thomas & Company, Inc.	Land Surveying Services-Dist. 3	07/27/18	3 years	\$3,506,053.00	15.00%	15.00%	\$525,907.95	15.00%	\$525,907.95	
90.04766 Display Dis	07A4430	TRC Engineers, Inc.	Construction Claims Services	07/30/18	3 years	\$12,000,000.00	15.00%	15.00%	\$1,800,000.00	15.00%	\$1,800,000.00	
67A446 Chaudhary & Associates, Inc. (DEE) Land Surveying Services 007/18 3years \$5,000,000 15,00% \$5,375,000 00,750% \$3,375,000 00,750% \$3,375,000 00,750% \$3,375,000 00,750% \$3,375,000 00,750% \$3,375,000 00,750% \$3,375,000 00,750% \$3,375,000 00,750% \$3,375,000 00,750% \$3,00% \$3,00% \$3,00% \$3,00% \$3,00% \$3,00% \$3,00% \$3,00% \$3,00% \$3,00% \$3,00% \$3,00% \$3,00% \$3,00% \$3,00% \$3,00% \$3,00% \$3,00% \$3,00% \$3,00% \$3,00% \$3,00% \$3,00% \$3,00% \$3,00% \$3,00% \$3,00% \$3,00% \$3,00% \$3,00% \$3,00% \$3,00% \$3,00% \$3,00% \$3,00% \$3,00% \$3,00% \$3,00% \$3,00% \$3,00% \$3,00% \$3,00% \$3,00% \$3,00% \$3,00% \$3,00% \$3,00% \$3,00% \$3,00% \$3,00% \$3,00% \$3,00% \$3,00% \$3,00% \$3,00% \$3,00% \$3,00% \$3,00% \$3,00% \$3,00% \$3,00% \$3,00% \$3,00% \$3,00% \$3,00% \$3,00% \$3,00% \$3,00% \$3,00% \$3,00% \$3,00% \$3,00% \$3,00% \$3,00% \$3,00% \$3,00% \$3,00% \$3,00% \$3,00% \$3,00% \$3,00% \$3,00% \$3,00% \$3,00% \$3,00% \$3,00% \$3,00% \$3,00% \$3,00% \$3,00% \$3,00% \$3,00% \$3,00% \$3,00% \$3,00% \$3,00% \$3,00% \$3,00% \$3,00% \$3,00% \$3,00% \$3,00% \$3,00% \$3,00% \$3,00% \$3,00% \$3,00% \$3,00% \$3,00% \$3,00% \$3,00% \$3,00% \$3,00% \$3,00% \$3,00% \$3,00% \$3,00% \$3,00% \$3,00% \$3,00% \$3,00% \$3,00% \$3,00% \$3,00% \$3,00% \$3,00% \$3,00% \$3,00% \$3,00% \$3,00% \$3,00% \$3,00% \$3,00% \$3,00% \$3,00% \$3,00% \$3,00% \$3,00% \$3,00% \$3,00% \$3,00% \$3,00% \$3,00% \$3,00% \$3,00% \$3,00% \$3,00% \$3,00% \$3,00% \$3,00% \$3,00% \$3,00% \$3,00% \$3,00% \$3,00% \$3,00% \$3,00% \$3,00% \$3,00% \$3,00% \$3,00% \$3,00% \$3,00% \$3,00% \$3,00% \$3,00% \$3,00% \$3,00% \$3,00% \$3,00% \$3,00% \$3,00% \$3,00% \$3,00% \$3,00% \$3,00% \$3,00% \$3,00% \$3,00% \$3,00% \$3,00% \$3,00% \$3,00% \$3,00% \$3,00% \$3,00% \$3,00% \$3,00% \$3,00% \$3,00% \$3,00% \$3,00%	04A5483	Chaudhary & Associates, Inc. (DBE)	Land Surveying Support Services	07/30/18	3 years	\$5,500,000.00	13.00%	75.00%	\$4,125,000.00	75.00%	\$4,125,000.00	
66A2176 Arcadis U.S. Inc. Construction Claims Technical Support Services 0902718 3years \$5,000,000,000 13,00% 13,00% 5330,000 0,13,00% 5370,000 0,100% 5370,000 0,100% 5370,000 0,100% 5370,000 0,100% 5370,000 0,100% 5370,000 0,100% 5370,000 0,100% 5370,000 0,100% 5370,000 0,100% 5370,000 0,100% 5370,000 0,100% 5370,000 0,100% 5370,000 0,100% 5370,000 0,100% 5370,000 0,100% 5370,000 0,100% 5370,000 0,100% 5370,000 0,100% 5370,000 0,100% 5370,000 0,100% 5370,000 0,100% 5370,000 0,100% 5370,000 0,100% 5370,000 0,100% 0,100% 0,100% 0,100% 0,100% 0,100% 0,100% 0,100% 0,100% 0,100% 0,100% 0,100% 0,100% 0,100% 0,100% 0,100% 0,100% 0,100% 0,100% 0,100% 0,100% 0,100% 0,100% 0,100% 0,100% 0,100% 0,100% 0,100% 0,100% 0,100% 0,100% 0,100% 0,100% 0,100% 0,100% 0,100% 0,100% 0,100% 0,100% 0,100% 0,100% 0,100% 0,100% 0,100% 0,100% 0,100% 0,100% 0,100% 0,100% 0,100% 0,100% 0,100% 0,100% 0,100% 0,100% 0,100% 0,100% 0,100% 0,100% 0,100% 0,100% 0,100% 0,100% 0,100% 0,100% 0,100% 0,100% 0,100% 0,100% 0,100% 0,100% 0,100% 0,100% 0,100% 0,100% 0,100% 0,100% 0,100% 0,100% 0,100% 0,100% 0,100% 0,100% 0,100% 0,100% 0,100% 0,100% 0,100% 0,100% 0,100% 0,100% 0,100% 0,100% 0,100% 0,100% 0,100% 0,100% 0,100% 0,100% 0,100% 0,100% 0,100% 0,100% 0,100% 0,100% 0,100% 0,100% 0,100% 0,100% 0,100% 0,100% 0,100% 0,100% 0,100% 0,100% 0,100% 0,100% 0,100% 0,100% 0,100% 0,100% 0,100% 0,100% 0,100% 0,100% 0,100% 0,100% 0,100% 0,100% 0,100% 0,100% 0,100% 0,100% 0,100% 0,100% 0,100% 0,100% 0,100% 0,100% 0,100% 0,100% 0,100% 0,100% 0,100% 0,100% 0,100% 0,100% 0,100% 0,100% 0,100% 0,100% 0,100% 0,100% 0,100% 0,100% 0,100% 0,100% 0,100	03A2782	DKS Associates	Traffic Operations and Traffic Mgmt. Planning Services	08/01/18	3 years	\$5,523,646.00	7.00%	15.00%	\$828,546.90	15.00%	\$828,546.90	
27.4451 27.4516 27.4516 27.4516 27.4516 27.4516 27.4516 27.4516 27.4516 27.4516 27.4516 27.4516 27.4516 27.4516 27.4516 27.4516 27.4516 27.4516 27.4516 27.4516 27.4516 27.4516 27.4516 27.4516 27.4516 27.4516 27.4516 27.4516 27.4516 27.4516 27.4516 27.4516 27.4516 27.4516 27.4516 27.4516 27.4516 27.4516 27.4516 27.4516 27.4516 27.4516 27.4516 27.4516 27.4516 27.4516 27.4516 27.4516 27.4516 27.4516 27.4516 27.4516 27.4516 27.4516 27.4516 27.4516 27.4516 27.4516 27.4516 27.4516 27.4516 27.4516 27.4516 27.4516 27.4516 27.4516 27.4516 27.4516 27.4516 27.4516 27.4516 27.4516 27.4516 27.4516 27.4516 27.4516 27.4516 27.4516 27.4516 27.4516 27.4516 27.4516 27.4516 27.4516 27.4516 27.4516 27.4516 27.4516 27.4516 27.4516 27.4516 27.4516 27.4516 27.4516 27.4516 27.4516 27.4516 27.4516 27.4516 27.4516 27.4516 27.4516 27.4516 27.4516 27.4516 27.4516 27.4516 27.4516 27.4516 27.4516 27.4516 27.4516 27.4516 27.4516 27.4516 27.4516 27.4516 27.4516 27.4516 27.4516 27.4516 27.4516 27.4516 27.4516 27.4516 27.4516 27.4516 27.4516 27.4516 27.4516 27.4516 27.4516 27.4516 27.4516 27.4516 27.4516 27.4516 27.4516 27.4516 27.4516 27.4516 27.4516 27.4516 27.4516 27.4516 27.4516 27.4516 27.4516 27.4516 27.4516 27.4516 27.4516 27.4516 27.4516 27.4516 27.4516 27.4516 27.4516 27.4516 27.4516 27.4516 27.4516 27.4516 27.4516 27.4516 27.4516 27.4516 27.4516 27.4516 27.4516 27.4516 27.4516 27.4516 27.4516 27.4516 27.4516 27.4516 27.4516 27.4516 27.4516 27.4516 27.4516 27.4516 27.4516 27.4516 27.4516	07A4445	Chaudhary & Associates, Inc. (DBE)	Land Surveying Services	08/07/18	3 years	\$5,000,000.00	15.00%	67.50%	\$3,375,000.00	67.50%	\$3,375,000.00	
SAN 103 Towal, Inc. Photogrammetry and Incidental Surveying Services 09/2716 3 years \$5,000,000.00 13,00% \$10,000.00 14,00% \$345,000.00 14,00% \$345,000.00 14,00% \$345,000.00 14,00% \$345,000.00 14,00% \$345,000.00 14,00% \$345,000.00 14,00% \$345,000.00 14,00% \$345,000.00 14,00% \$345,000.00 14,00% \$345,000.00 14,00% \$345,000.00 14,00% \$345,000.00 14,00% \$345,000.00 14,00% \$345,000.00 14,00% \$345,000.00 14,00% \$345,000.00 14,00% \$345,000.00 14,00% \$345,000.00 14,00% \$345,000.00 14,00% \$345,000.00 14,00% \$345,000.00 14,00% \$345,000.00 14,00% \$345,000.00 14,00% \$345,000.00 14,00% \$345,000.00 14,00% \$345,000.00 14,00% \$345,000.00 14,00% \$345,000.00 14,00% \$345,000.00 14,00% \$345,000.00 14,00% \$345,000.00 14,00% \$345,000.00 14,00% \$345,000.00 14,00% \$345,000.00 14,00% \$345,000.00 14,00% \$345,000.00 14,00% \$345,000.00 14,00% \$345,000.00 14,00% \$345,000.00 14,00% \$345,000.00 14,00% \$345,000.00 14,00% \$345,000.00 14,00% \$345,000.00 14,00% \$345,000.00 14,00% \$345,000.00 14,00% \$345,000.00 14,00% \$345,000.00 14,00% \$345,000.00 14,00% \$345,000.00 14,00% \$345,000.00 14,00% \$345,000.00 14,00% \$345,000.00 14,00% \$345,000.00 14,00% \$345,000.00 14,00% \$345,000.00 14,00% \$345,000.00 14,00% \$345,000.00 14,00% \$345,000.00 14,00% \$345,000.00 14,00% \$345,000.00 14,00% \$345,000.00 14,00% \$345,000.00 14,00% \$345,000.00 14,00% \$345,000.00 14,00% \$345,000.00 14,00% \$345,000.00 14,00% \$345,000.00 14,00% \$345,000.00 14,00% \$345,000.00 14,00% \$345,000.00 14,00% \$345,000.00 14,00% \$345,000.00 14,00% \$345,000.00 14,00% \$345,000.00 14,00% \$345,000.00 14,00% \$345,000.00 14,00% \$345,000.00 14,00% \$345,000.00 14,00% \$345,000.00 14,00% \$345,000.00 14,00% \$345,000.00 14,00% \$345,000.00 14,00% \$345,000.00 14	06A2476	Arcadis U.S., Inc.	Construction Claims Technical Support Services	08/21/18	3 years	\$1,000,000.00	13.00%	13.00%	\$130,000.00	13.00%	\$130,000.00	
59A1096 HOR Construction Control Corporation Construction Inspection Services—Del. 4 093/11/8 3years \$56,750,800,80 21,00% \$5945,000,00 22,00% \$1,302,000,00 27,4051 7,4057 7,4057 7,4057 7,4057 7,4057 7,4057 7,4057 7,4057 7,4057 7,4057 7,4057 7,4057 7,4057 7,4057 7,4057 7,4057 7,4057 7,4057 7,4057 7,4057 7,4057 7,4057 7,4057 7,4057 7,4057 7,4057 7,4057 7,4057 7,4057 7,4057 7,4057 7,4057 7,4057 7,4057 7,4057 7,4057 7,4057 7,4057 7,4057 7,4057 7,4057 7,4057 7,4057 7,4057 7,4057 7,4057 7,4057 7,4057 7,4057 7,4057 7,4057 7,4057 7,4057 7,4057 7,4057 7,4057 7,4057 7,4057 7,4057 7,4057 7,4057 7,4057 7,4057 7,4057 7,4057 7,4057 7,4057 7,4057 7,4057 7,4057 7,4057 7,4057 7,4057 7,4057 7,4057 7,4057 7,4057 7,4057 7,4057 7,4057 7,4057 7,4057 7,4057 7,4057 7,4057 7,4057 7,4057 7,4057 7,4057 7,4057 7,4057 7,4057 7,4057 7,4057 7,4057 7,4057 7,4057 7,4057 7,4057 7,4057 7,4057 7,4057 7,4057 7,4057 7,4057 7,4057 7,4057 7,4057 7,4057 7,4057 7,4057 7,4057 7,4057 7,4057 7,4057 7,4057 7,4057 7,4057 7,4057 7,4057 7,4057 7,4057 7,4057 7,4057 7,4057 7,4057 7,4057 7,4057 7,4057 7,4057 7,4057 7,4057 7,4057 7,4057 7,4057 7,4057 7,4057 7,4057 7,4057 7,4057 7,4057 7,4057 7,4057 7,4057 7,4057 7,4057 7,4057 7,4057 7,4057 7,4057 7,4057 7,4057 7,4057 7,4057 7,4057 7,4057 7,4057 7,4057 7,4057 7,4057 7,4057 7,4057 7,4057 7,4057 7,4057 7,4057 7,4057 7,4057 7,4057 7,4057 7,4057 7,4057 7,4057 7,4057 7,4057 7,4057 7,4057 7,4057 7,4057 7,4057 7,4057 7,4057 7,4057 7,4057 7,4057 7,4057 7,4057 7,4057 7,4057 7,4057 7,4057 7,4057 7,4057 7,4057 7,4057 7,4057 7,4057 7,4057 7,4057 7,4057 7,4057 7,4057 7,4057 7,4057 7,4057 7,4057 7,4	07A4408	David Evans and Associates, Inc.	Land Surveying Services	08/22/18	3 years	\$5,000,000.00	15.00%	15.00%	\$750,000.00	15.00%	\$750,000.00	
17.4551 TransSystems Corporation Multiphase P.S. Lyaderig Bridge Rafe Projects 0.906178 5.years 5.000.00.00 2.200% 5.13.20.00.00 0.200% 5.100% 5.100.00.00 0.704578 N. Kerpineering Corporation Multiphase P.S. Lyaderig Bridge Rafe Projects 0.906178 5.years 5.4808.00.00 2.200% 5.10.00.00 0.200% 5.100.00.00 0.704578 N. Kerpineering Corporation 0.907178 5.years 5.4808.00.00 2.200% 5.100% 5.1050.00.00 0.704578 N. Kerpineering Corporation 0.907178 5.years 5.4808.00.00 2.200% 5.100% 5.1050.00.00 0.704578 0.704578 0.704578 0.704578 0.704578 0.704578 0.704578 0.704578 0.704578 0.704578 0.704578 0.704578 0.704578 0.704578 0.704578 0.704578 0.704578 0.704578 0.704578 0.704578 0.704578 0.704578 0.704578 0.704578 0.704578 0.704578 0.704578 0.704578 0.704578 0.704578 0.704578 0.704578 0.704578 0.704578 0.704578 0.704578 0.704578 0.704578 0.704578 0.704578 0.704578 0.704578 0.704578 0.704578 0.704578 0.704578 0.704578 0.704578 0.704578 0.704578 0.704578 0.704578 0.704578 0.704578 0.704578 0.704578 0.704578 0.704578 0.704578 0.704578 0.704578 0.704578 0.704578 0.704578 0.704578 0.704578 0.704578 0.704578 0.704578 0.704578 0.704578 0.704578 0.704578 0.704578 0.704578 0.704578 0.704578 0.704578 0.704578 0.704578 0.704578 0.704578 0.704578 0.704578 0.704578 0.704578 0.704578 0.704578 0.704578 0.704578 0.704578 0.704578 0.704578 0.704578 0.704578 0.704578 0.704578 0.704578 0.704578 0.704578 0.704578 0.704578 0.704578 0.704578 0.704578 0.704578 0.704578 0.704578 0.704578 0.704578 0.704578 0.704578 0.704578 0.704578 0.704578 0.704578 0.704578 0.704578 0.704578 0.704578 0.704578 0.704578 0.704578 0.704578 0.704578 0.704578 0.704578 0.704578 0.704578 0.704578 0.704578 0.704578 0.704578 0.704578 0.7	59A1039	Towill, Inc.	Photogrammetry and Incidental Surveying Services	08/28/18	3 years	\$8,000,000.00	13.00%	13.00%	\$1,040,000.00	13.00%	\$1,040,000.00	
1974-151 NCM Engineering Corporation Multiphase P.S. Upgrading Bridge Rall Projects 0.9067/18 5 years \$5,400,000.00 22.00% \$1,055,000.00 22.00% \$1,037,000.00 27.00% \$1,037,000.00 27.00% \$1,037,000.00 27.00% \$1,037,000.00 27.00% \$1,037,000.00 27.00% \$1,037,000.00 27.00% \$1,037,000.00 27.00% \$1,037,000.00 27.00% \$1,037,000.00 27.00% \$1,037,000.00 27.00% \$1,037,000.00 27.00% \$1,037,000.00 27.00% \$1,037,000.00 27.00% \$1,037,000.00 27.00% \$1,037,000.00 27.00% \$1,037,000.00 27.00% \$1,037,000.00 27.00% \$1,037,000.00 27.00% \$1,037,000.00 27.00% \$1,037,000.00 27.00% \$1,037,000.00 27.00% \$1,037,000.00 27.00% \$1,037,000.00 27.00% \$1,037,000.00 27.00% \$1,037,000.00 27.00% \$1,037,000.00 27.00% \$1,037,000.00 27.00% \$1,037,000.00 27.00% \$1,037,000.00 27.00% \$1,037,000.00 27.00% \$1,037,000.00 27.00% \$1,037,000.00 27.00% \$1,037,000.00 \$1,000% \$1,000% \$1,000% \$1,000% \$1,000% \$1,000% \$1,000% \$1,000% \$1,000% \$1,000% \$1,000% \$1,000% \$1,000% \$1,000% \$1,000% \$1,000% \$1,000% \$1,000% \$1,000% \$1,000% \$1,000% \$1,000% \$1,000% \$1,000% \$1,000% \$1,000% \$1,000% \$1,000% \$1,000% \$1,000% \$1,000% \$1,000% \$1,000% \$1,000% \$1,000% \$1,000% \$1,000% \$1,000% \$1,000% \$1,000% \$1,000% \$1,000% \$1,000% \$1,000% \$1,000% \$1,000% \$1,000% \$1,000% \$1,000% \$1,000% \$1,000% \$1,000% \$1,000% \$1,000% \$1,000% \$1,000% \$1,000% \$1,000% \$1,000% \$1,000% \$1,000% \$1,000% \$1,000% \$1,000% \$1,000% \$1,000% \$1,000% \$1,000% \$1,000% \$1,000% \$1,000% \$1,000% \$1,000% \$1,000% \$1,000% \$1,000% \$1,000% \$1,000% \$1,000% \$1,000% \$1,000% \$1,000% \$1,000% \$1,000% \$1,000% \$1,000% \$1,000% \$1,000% \$1,000% \$1,000% \$1,000% \$1,000% \$1,000% \$1,000% \$1,000% \$1,000% \$1,000% \$1,000% \$1,000% \$1,000% \$1,000% \$1,000% \$1,000% \$1,000% \$1,000% \$1,000% \$1,000	59A1036	HDR Construction Control Corporation	Construction Inspection ServicesDist. 4	08/31/18	3 years	\$6,750,000.00	13.00%	14.00%	\$945,000.00	14.00%	\$945,000.00	
1774-15 Advanced CMT Technologies (DBE) Multiphase P. S. Pavement Rehab Project 0.9907/18 5 years 51,700,000,00 22,00% 51,00% 51,037,000,00 51,037,000,00 0.404543 From Construction Control Corporation Construction Engineering, Scheduling, and inspection 0.9716/18 3 years 55,000,000,00 22,00% 51,005,000,00 22,00% 51,050,000,00 21,00% 51,050,000,00 21,00% 51,050,000,00 20,00% 51,070,000,00 59,070,000,00 59,070,000,00 59,070,000,00 59,070,000,00 59,070,000,00 59,070,000,00 59,070,000,00 59,070,000,00 59,070,000,00 59,070,000,00 59,070,000,00 59,070,000,00 59,070,000,00 59,070,000,00 59,070,000,00 59,070,000,00 59,070,000,00 59,070,000,00 59,070,000,00 59,070,000,00 59,070,000,00 59,070,000,00 59,070,000,00 59,070,000,00 59,070,000,00 59,070,000,00 59,070,000,00 59,070,000,00 59,070,000,00 59,070,000,00 59,070,000,00 59,070,000,00 59,070,000,00 59,070,000,00 59,070,000,00 59,070,000,00 59,070,000,00 59,070,000,00 59,070,000,00 59,070,000,00 59,070,000,00 59,070,000,00 59,070,000,00 59,070,000,00 59,070,000,00 59,070,000,00 59,070,000,00 59,070,000,00 59,070,000,00 59,070,000,00 59,070,000,00 59,070,000,00 59,070,000,00 59,070,000,00 59,070,000,00 59,070,000,00 59,070,000,00 59,070,000,00 59,070,000,00 59,070,000,00 59,070,000,00 59,070,000,00 59,070,000,00 59,070,000,00 59,070,000,00 59,070,000,00 59,070,000,00 59,070,000,00 59,070,000,00 59,070,000,00 59,070,000,00 59,070,000,00 59,070,000,00 59,070,000,00 59,070,000,00 59,070,000,00 59,070,000,00 59,070,000,00 59,070,000,00 59,070,000,00 59,070,000,00 59,070,000,00 59,070,000,00 59,070,000,00 59,070,000,00 59,070,000,00 59,070,000,00 59,070,000,00 59,070,000,00 59,070,000,00 59,070,000,00 59,070,000,00 59,070,000,00 59,070,000,00 59,070,000,00 59,070,000,00 59,070,000,00 59,070,000,00 59,070,000,00 59,070,000,00	07A4501	TranSystems Corporation	Multiphase P.S. Roadside Safety/Collision Reduct. Imp.	09/04/18	5 years	\$6,000,000.00	22.00%	22.00%	\$1,320,000.00	22.00%	\$1,320,000.00	
Add PR Construction Control Corporation	07A4551	NCM Engineering Corporation	Multiphase P.S. Upgrading Bridge Rail Projects	09/06/18	5 years	\$4,800,000.00	22.00%	22.00%	\$1,056,000.00	22.00%	\$1,056,000.00	
Application Control Company Control Country Control Countr	07A4518	Advanced Civil Technologies (DBE)	Multiphase P.S. Pavement Rehab Project	09/07/18	5 years	\$1,700,000.00	22.00%	61.00%	\$1,037,000.00	61.00%	\$1,037,000.00	
SASTINGS SERgimeering, Incorporated (DBE) Independent Quality Assurance Services 09/25/18 3-years \$5,000,000.00 12.00% 52.000,000.00 50.00% \$2.500,000.00 50.00% \$2.500,000.00 50.00% \$2.500,000.00 50.00% \$2.500,000.00 50.00% \$2.500,000.00 50.00% \$2.500,000.00 50.00% \$2.500,000.00 50.00% \$2.500,000.00 50.00% \$2.500,000.00 50.00% \$2.500,000.00 50.00% \$2.500,000.00 50.00% \$2.500,000.00 50.00% \$2.500,000.00 50.00% \$2.500,000.00 50.00% \$2.500,000.00 50.00% \$2.500,000.00 50.00% \$2.500,000.00 50.00% \$2.500,000.00 50.00% \$2.500,000.00 50.00% \$2.500,000.00 50.00% \$2.500,000.00 50.00% \$2.500,000.00 50.00% \$2.500,000.00 50.00% \$2.500,000.00 50.00% \$2.500,000.00 50.00% \$2.500,000.00 50.00% \$2.500,000.00 50.00% \$2.500,000.00 50.00% \$2.500,000.00 50.00% \$2.500,000.00 50.00% \$2.500,000.00 50.00% \$2.500,000.00 50.00% \$2.500,000.00 50.00% \$2.500,000.00 50.00% \$2.500,000.00 50.00% \$2.500,000.00 50.00% \$2.500,000.00 50.00% \$2.500,000.00 50.00% \$2.500,000.00 50.00% \$2.500,000.00 50.00% \$2.500,000.00 50.00% \$2.500,000.00 50.00% \$2.500,000.00 50.00% \$2.500,000.00 50.00% \$2.500,000.00 50.00% \$2.500,000.00 50.00% \$2.500,000.00 50.00% \$2.500,000.00 50.00% \$2.500,000.00 50.00% \$2.500,000.00 50.00% \$2.500,000.00 50.00% \$2.500,000.00 50.00% \$2.500,000.00 50.00% \$2.500,000.00 50.00% \$2.500,000.00 50.00% \$2.500,000.00 50.00% \$2.500,000.00 50.00% \$2.500,000.00 50.00% \$2.500,000.00 50.00% \$2.500,000.00 50.00% \$2.500,000.00 50.00% \$2.500,000.00 50.00% \$2.500,000.00 50.00% \$2.500,000.00 50.00% \$2.500,000.00 50.00% \$2.500,000.00 50.00% \$2.500,000.00 50.00% \$2.500,000.00 50.00% \$2.500,000.00 50.00% \$2.500,000.00 50.00% \$2.500,000.00 50.00% \$2.500,000.00 50.00% \$2.500,000.00 50.00% \$2.500,000.00 50.00% \$2.500,000.00 50.00% \$2.500,000.	04A5484	HDR Construction Control Corporation	Construction Engineering, Scheduling, and Inspection	09/10/18	3 years	\$5,000,000.00	20.00%	21.00%	\$1,050,000,00	21.00%	\$1,050,000,00	
SA1052 Alla Vista Solutions	04A5473	CH2M Hill, Inc.	Environmental Generalist ServicesNorth Counties	09/14/18	3.5 years	\$8,500,000.00	22.00%	22.00%	\$1,870,000.00	22.00%	\$1,870,000.00	
1931-1052 Alla Vista Solutions Quality Assurance (OA)Independent OA Services 09/25/118 3 years \$4.000.000.00 12.00% \$520.000.00 12.00% \$520.000.00 12.00% \$520.000.00 12.00% \$520.000.00 12.00% \$520.000.00 12.00% \$520.000.00 12.00% \$520.000.00 12.00% \$520.000.00 12.00% \$520.000.00 12.00% \$520.000.00 12.00% \$520.000.00 12.00% \$520.000.00 12.00% \$520.000.00 12.00% \$520.000.00 12.00% \$520.000.00 12.00% \$520.000.00 12.00% \$520.000.00 12.00% \$520.000.00 12.00% \$520.000.00 12.00% \$520.000.00 12.00% \$520.000.00 12.00% \$520.000.00 12.00% \$520.000.00 12.00% \$520.000.00 12.00% \$520.000.00 12.00% \$520.000.00 12.00% \$520.000.00 12.00% \$520.000.00 12.00% \$520.000.00 12.00% \$520.000.00 12.00% \$520.000.00 12.00% \$520.000.00 12.00% \$520.000.00 12.00% \$520.000.00 12.00% \$520.000.00 12.00% \$520.000.00 12.00% \$520.000.00 12.00% \$520.000.00 12.00% \$520.000.00 12.00% \$520.000.00 12.00% \$520.000.00 12.00% \$520.000.00 12.00% \$520.000.00 12.00% \$520.000.00 12.00% \$520.000.00 12.00% \$520.000.00 12.00% \$520.000.00 12.00% \$520.000.00 12.00% \$520.000.00 12.00% \$520.000.00 12.00% \$520.000.00 12.00% \$520.000.00 12.00% \$520.000.00 12.00% \$520.000.00 12.00% \$520.000.00 12.00% \$520.000.00 12.00% \$520.000.00 12.00% \$520.000.00 12.00% \$520.000.00 12.00% \$520.000.00 12.00% \$520.000.00 12.00% \$520.000.00 12.00% \$520.000.00 12.00% \$520.000.00 12.00% \$520.000.00 12.00% \$520.000.00 12.00% \$520.000.00 12.00% \$520.000.00 12.00% \$520.000.00 12.00% \$520.000.00 12.00% \$520.000.00 12.00% \$520.000.00 12.00% \$520.000.00 12.00% \$520.000.00 12.00% \$520.000.00 12.00% \$520.000.00 12.00% \$520.000.00 12.00% \$520.000.00 12.00% \$520.000.00 12.00% \$520.000.00 12.00% \$520.000.00 12.00% \$520.000.00 12.00% \$520.000.00 12.00% \$520.	59A1049	S2 Engineering, Incorporated (DBE)	Independent Qualify Assurance Services	09/19/18	3 years	\$5,000,000.00	12.00%	50.00%	\$2,500,000,00	50.00%	\$2,500,000,00	
Authors Parsons Transportation Group, Inc. Traffic Operations Services 09/27/18 3 years \$4,000,000.00 13,00% \$520,000.00 13,00% \$520,000.00 14,00% \$3,780,000.00 10,00% \$3,780,000.00 10,00% \$3,780,000.00 10,00% \$3,780,000.00 10,00% \$3,780,000.00 10,00% \$3,780,000.00 10,00% \$3,780,000.00 10,00% \$3,780,000.00 10,00% \$3,780,000.00 10,00% \$3,780,000.00 10,00% \$3,780,000.00 10,00% \$3,780,000.00 10,00% \$3,780,000.00 10,00% \$3,780,000.00 10,00% \$3,780,000.00 10,00% \$3,780,000.00 10,00% \$3,780,000.00 10,00% \$3,780,000.00 10,00% \$3,780,000.00 10,00% \$3,780,000.00 10,00% \$3,780,000.00 10,00% \$3,780,000.00 10,00% \$3,780,000.00 10,00% \$3,780,000.00 10,00% \$3,780,000.00 10,00% \$3,780,000.00 10,00% \$3,780,000.00 10,00% \$3,780,000.00 10,00% \$3,780,000.00 10,00% \$3,780,000.00 10,00% \$3,780,000.00 10,00% \$3,780,000.00 10,00% \$3,780,000.00 10,00% \$3,780,000.00 10,00% 10,00% 10,00% 10,00% 10,00% 10,00% 10,00% 10,00% 10,00% 10,00% 10,00% 10,00% 10,00% 10,00% 10,00% 10,00% 10,00% 10,00% 10,00% 10,00% 10,00% 10,00% 10,00% 10,00% 10,00% 10,00% 10,00% 10,00% 10,00% 10,00% 10,00% 10,00% 10,00% 10,00% 10,00% 10,00% 10,00% 10,00% 10,00% 10,00% 10,00% 10,00% 10,00% 10,00% 10,00% 10,00% 10,00% 10,00% 10,00% 10,00% 10,00% 10,00% 10,00% 10,00% 10,00% 10,00% 10,00% 10,00% 10,00% 10,00% 10,00% 10,00% 10,00% 10,00% 10,00% 10,00% 10,00% 10,00% 10,00% 10,00% 10,00% 10,00% 10,00% 10,00% 10,00% 10,00% 10,00% 10,00% 10,00% 10,00% 10,00% 10,00% 10,00% 10,00% 10,00% 10,00% 10,00% 10,00% 10,00% 10,00% 10,00% 10,00% 10,00% 10,00% 10,00% 10,00% 10,00% 10,00% 10,00% 10,00% 10,00% 10,00% 10,00% 10,00% 10,00% 10,00% 10,00% 10,00% 10,00% 10,00% 10,00% 10,00% 10,00% 10,00% 10,00%	59A1052	Alta Vista Solutions	Quality Assurance (QA)/Independent QA Services	09/25/18	5 years	\$8,000,000.00		12.00%	\$960,000,00	12.00%	\$960,000,00	
SA1063 HDR Construction Control Corporation Construction Inspection Services	04A5543	Parsons Transportation Group, Inc.	Traffic Operations Services	09/27/18	3 years	\$4,000,000.00						
59A1063 HDR Construction Corporation Construction Injection Services—Dist. 8.9 10001/18 3 years \$27,000,000.00 13,00% 14,00% \$3,780,000.00 14,00% \$3,780,000.00 034,00% 030,00% 030,00% 030,00% 030,00% 030,00% 030,00% 030,00% 030,00% 030,00% 030,00% 030,00% 030,00% 030,00% 030,00% 030,00% 030,00% 030,00% 030,00% 030,00% 030,00% 030,00% 030,00% 030,00% 030,00% 030,00% 030,00% 030,00% 030,00% 030,00% 030,00% 030,00% 030,00% 030,00% 030,00% 030,00% 030,00% 030,00% 030,00% 030,00% 030,00% 030,00% 030,00% 030,00% 030,00% 030,00% 030,00% 030,00% 030,00% 030,00% 030,00% 030,00% 030,00% 030,00% 030,00% 030,00% 030,00% 030,00% 030,00% 030,00% 030,00% 030,00% 030,00% 030,00% 030,00% 030,00% 030,00% 030,00% 030,00% 030,00% 030,00% 030,00% 030,00% 030,00% 030,00% 030,00% 030,00% 030,00% 030,00% 030,00% 030,00% 030,00% 030,00% 030,00% 030,00% 030,00% 030,00% 030,00% 030,00% 030,00% 030,00% 030,00% 030,00% 030,00% 030,00% 030,00% 030,00% 030,00% 030,00% 030,00% 030,00% 030,00% 030,00% 030,00% 030,00% 030,00% 030,00% 030,00% 030,00% 030,00% 030,00% 030,00% 030,00% 030,00% 030,00% 030,00% 030,00% 030,00% 030,00% 030,00% 030,00% 030,00% 030,00% 030,00% 030,00% 030,00% 030,00% 030,00% 030,00% 030,00% 030,00% 030,00% 030,00% 030,00% 030,00% 030,00% 030,00% 030,00% 030,00% 030,00% 030,00% 030,00% 030,00% 030,00% 030,00% 030,00% 030,00% 030,00% 030,00% 030,00% 030,00% 030,00% 030,00% 030,00% 030,00% 030,00% 030,00% 030,00% 030,00% 030,00% 030,00% 030,00% 030,00% 030,00% 030,00% 030,00% 030,00% 030,00% 030,00% 030,00% 030,00% 030,00% 030,00% 030,00% 030,00% 030,00% 030,00% 030,00% 030,00% 030,00% 030,00% 030,00% 030,00% 030,00% 030,00% 030,00% 030,				09/28/18		\$4,000,000.00				100000000000000000000000000000000000000		
08A2958 Kleinfelder, Inc. Construction Materials Sampling and Testing Services 10/17/18 3 years \$5,003,310.00 30.00% \$1,770,993.00 30.00% \$1,770,993.00 30.00% \$1,770,993.00 30.00% \$1,770,993.00 30.00% \$1,770,993.00 30.00% \$1,770,993.00 30.00% \$1,770,993.00 30.00% \$1,770,993.00 30.00% \$1,770,993.00 30.00% \$1,770,993.00 30.00% \$1,770,993.00 30.00% \$1,770,993.00 30.00% \$1,770,993.00 30.00% \$1,770,993.00 30.00% \$1,770,993.00 30.00% \$1,770,993.00 30.00% \$1,770,993.00 30.00% \$1,770,993.00 30.00% \$1,770,993.00 30.00% \$1,770,993.00 30.00% \$1,770,993.00 30.00% \$1,770,993.00 30.00% \$1,770,993.00 30.00% \$1,770,993.00 30.00% \$1,770,993.00 30.00% \$1,770,993.00 30.00% \$1,770,993.00 30.00% \$1,770,993.00 30.00% \$1,770,993.00 30.00% \$1,770,993.00 30.00% \$1,770,993.00 30.00% \$1,770,993.00 30.00% \$1,770,993.00 30.00% \$1,770,993.00 30.00% \$1,770,993.00 30.00% \$1,770,993.00 30.00% \$1,770,993.00 30.00% \$1,770,993.00 30.00% \$1,770,993.00 30.00% \$1,770,993.00 30.00% \$1,770,993.00 30.00% \$1,770,993.00 30.00% \$1,770,993.00 30.00% \$1,770,993.00 30.00% \$1,770,993.00 30.00% \$1,770,993.00 30.00% \$1,770,993.00 30.00% \$1,770,993.00 30.00% \$1,770,993.00 30.00% \$1,770,993.00 30.00% \$1,770,993.00 30.00% \$1,770,993.00 30.00% \$1,770,993.00 30.00% \$1,770,993.00 30.00% \$1,770,993.00 30.00% \$1,770,993.00 30.00% \$1,770,993.00 30.00% \$1,770,993.00 30.00% \$1,770,993.00 30.00% \$1,770,993.00 30.00% \$1,770,993.00 30.00% \$1,770,993.00 30.00% \$1,770,993.00 30.00% \$1,770,993.00 30.00% \$1,770,993.00 30.00% \$1,770,993.00 30.00% \$1,770,993.00 30.00% \$1,770,993.00 30.00% \$1,770,993.00 30.00% \$1,770,993.00 30.00% \$1,770,993.00 30.00% \$1,770,993.00 30.00% \$1,770,993.00 30.00% \$1,770,993.00 30.00% \$1,770,993.00 30.00% \$1,770,993.00 30.00% \$1,770,993.00	59A1063	HDR Construction Control Corporation	,	10/01/18	10	\$27,000,000.00						
0.445516 WSP USA INC. Constr. Eng., Constr. Sched., and Constr. Insp. Services 10/19/18 3 years \$5,000,000.00 22.00% \$1,100,000.00 22.00% \$1,100,000.00 22.00% \$1,100,000.00 22.00% \$1,100,000.00 22.00% \$1,100,000.00 22.00% \$1,100,000.00 22.00% \$1,100,000.00 22.00% \$1,100,000.00 22.00% \$1,100,000.00 22.00% \$1,100,000.00 22.00% \$1,100,000.00 22.00% \$1,100,000.00 22.00% \$1,100,000.00 22.00% \$1,100,000.00 22.00% \$1,100,000.00 22.00% \$1,000,000.00 22.00% \$3,472.000.00 22.00% \$3,472.000.00 22.00% \$3,472.000.00 22.00% \$3,472.000.00 22.00% \$3,472.000.00 22.00% \$3,472.000.00 22.00% \$3,472.000.00 22.00% \$3,472.000.00 22.00% \$3,472.000.00 22.00% \$3,472.000.00 22.00% \$3,472.000.00 22.00% \$3,472.000.00 22.00% \$3,472.000.00 22.00% \$3,472.000.00 22.00% \$3,472.000.00 22.00% \$3,472.000.00 22.00% \$3,472.000.00 22.00% \$3,472.000.00 22.00% \$3,472.000.00 22.00% \$3,472.000.00 22.00% \$3,472.000.00 22.00% \$3,472.000.00 22.00% \$3,472.000.00 22.00% \$3,472.000.00 22.00% \$3,472.000.00 22.00% \$3,472.000.00 22.00% \$3,472.000.00 22.00% \$3,472.000.00 22.00% \$3,472.000.00 22.00% \$3,472.000.00 22.00% \$3,472.000.00 22.00% \$3,472.000.00 22.00% \$3,472.000.00 22.00% \$3,472.000.00 22.00% \$3,472.000.00 22.00% \$3,472.000.00 22.00% \$3,472.000.00 22.00% \$3,472.000.00 22.00% \$3,472.000.00 22.00% \$3,472.000.00 22.00% \$3,472.000.00 22.00% \$3,472.000.00 22.00% \$3,472.000.00 22.00% \$3,472.000.00 22.00% \$3,472.000.00 22.00% \$3,472.000.00 22.00% \$3,472.000.00 22.00% \$3,472.000.00 22.00% \$3,472.000.00 22.00% \$3,472.000.00 22.00% \$3,472.000.00 22.00% \$3,472.000.00 22.00% \$3,472.000.00 22.00% \$3,472.000.00 22.00% \$3,472.000.00 22.00% \$3,472.000.00 22.00% \$3,472.000.00 22.00% \$3,472.000.00 22.00% \$3,472.000.00 22.00% \$3,472.000.00 22.00% \$3,472.000.00	08A2958	Kleinfelder, Inc.	Construction Materials Sampling and Testing Services	10/17/18	3 years	\$5,903,310.00						
03A2798 R.E.Y. Engineers, Inc. Land Surveying Services 10/23/18 3 years \$1,503,215.00 15.00% \$225.482.25 15.00% \$225.482.25 15.00% \$225.482.25 15.00% \$225.482.25 15.00% \$225.482.25 15.00% \$225.482.25 15.00% \$225.482.25 15.00% \$225.482.25 15.00% \$225.482.25 15.00% \$225.482.25 15.00% \$225.482.25 15.00% \$225.482.25 15.00% \$225.482.25 15.00% \$225.482.25 15.00% \$225.482.25 15.00% \$225.482.25 15.00% \$225.482.25 15.00% \$225.482.25 15.00% \$225.482.25 15.00% \$225.482.25 15.00% \$225.482.25 15.00% \$225.482.25 15.00% \$225.482.25 15.00% \$225.482.25 15.00% \$225.482.25 15.00% \$225.482.25 15.00% \$225.482.25 15.00% \$225.482.25 15.00% \$225.482.25 15.00% \$225.482.25 15.00% \$225.482.25 15.00% \$225.482.25 15.00% \$225.482.25 15.00% \$225.482.25 15.00% \$225.482.25 15.00% \$225.482.25 15.00% \$225.482.25 15.00% \$225.482.25 15.00% \$225.482.25 15.00% \$225.482.25 15.00% \$225.482.25 15.00% \$225.482.25 15.00% \$225.482.25 15.00% \$225.482.25 15.00% \$225.482.25 15.00% \$225.482.25 15.00% \$225.482.25 15.00% \$225.482.25 15.00% \$225.482.25 15.00% \$225.482.25 15.00% \$225.482.25 15.00% \$225.482.25 15.00% \$225.482.25 15.00% \$225.482.25 15.00% \$225.482.25 15.00% \$225.482.25 15.00% \$225.482.25 15.00% \$225.482.25 15.00% \$225.482.25 15.00% \$225.482.25 15.00% \$225.482.25 15.00% \$225.482.25 15.00% \$225.482.25 15.00% \$225.482.25 15.00% \$225.482.25 15.00% \$225.482.25 15.00% \$225.482.25 15.00% \$225.482.25 15.00% \$225.482.25 15.00% \$225.482.25 15.00% \$225.482.25 15.00% \$225.482.25 15.00% \$225.482.25 15.00% \$225.482.25 15.00% \$225.482.25 15.00% \$225.482.25 15.00% \$225.482.25 15.00% \$225.482.25 15.00% \$225.482.25 15.00% \$225.482.25 15.00% \$225.482.25 15.00% \$225.482.25 15.00% \$225.482.25 15.00% \$225.482.25 15.00% \$225.	04A5516	WSP USA INC.		10/19/18		\$5,000,000.00						
Transport Tran	03A2798	R.E.Y. Engineers, Inc.		10/23/18	10.11 (2.2000.0000	\$1,503,215,00			* . , ,		4 . , ,	
Syalog Syalog Structure Design Support Services Dist. 1,2,3 11/29/18 5 years \$5,000,000.00 13.00% \$800,000.00 16.00% \$800,000.00 59A1074 Prescience Corporation (DBE) Emergency Quality Assurance Services 12/03/18 1 year \$8,000,000.00 N/A 18.00% \$1,440,000.00 18.00% \$1,440,000.00 18.00% \$1,440,000.00 18.00% \$1,440,000.00 18.00% \$1,440,000.00 18.00% \$1,440,000.00 18.00% \$1,440,000.00 18.00% \$1,440,000.00 18.00% \$1,440,000.00 18.00% \$1,440,000.00 18.00% \$1,440,000.00 18.00% \$1,440,000.00 18.00% \$1,440,000.00 18.00% \$1,440,000.00 18.00% \$1,440,000.00 18.00% \$1,440,000.00 18.00% \$1,440,000.00 18.00% \$1,440,000.00 18.00% \$1,440,000.00 18.00% \$1,440,000.00 18.00% \$1,440,000.00 18.00% \$1,440,000.00 18.00% \$1,440,000.00 18.00% \$1,440,000.00 18.00% \$1,440,000.00 18.00% \$1,440,000.00 18.00% \$1,440,000.00 18.00% \$1,440,000.00 18.00% \$1,440,000.00 18.00% \$1,440,000.00 18.00% \$1,440,000.00 18.00% \$1,440,000.00 18.00% \$1,440,000.00 18.00% \$1,440,000.00 18.00% \$1,440,000.00 18.00% \$1,440,000.00 18.00% \$1,440,000.00 18.00% \$1,440,000.00 18.00% \$1,440,000.00 18.00% \$1,440,000.00 18.00% \$1,440,000.00 18.00% \$1,440,000.00 18.00% \$1,440,000.00 18.00% \$1,440,000.00 18.00% \$1,440,000.00 18.00% \$1,440,000.00 18.00% \$1,440,000.00 18.00% \$1,440,000.00 18.00% \$1,440,000.00 18.00% \$1,440,000.00 18.00% \$1,440,000.00 18.00% \$1,440,000.00 18.00% \$1,440,000.00 18.00% \$1,440,000.00 18.00% \$1,440,000.00 18.00% \$1,440,000.00 18.00% \$1,440,000.00 18.00% \$1,440,000.00 18.00% \$1,440,000.00 18.00% \$1,440,000.00 18.00% \$1,440,000.00 18.00% \$1,440,000.00 18.00% \$1,440,000.00 18.00% \$1,440,000.00 18.00% \$1,440,000.00 18.00% \$1,440,000.00 18.00% \$1,440,000.00 18.00% \$1,440,000.00 18.00% \$1,440,000.00 18.00% \$1,440,000.00 18.00% \$1,440,000.00												
Prescience Corporation (DBE) Emergency Quality Assurance Services 12/03/18 41 year \$8,000,000.00 NA 18.00% \$1,440,000.00 18.00% \$1,440,000.00 12A1751 TRC Engineers, Inc. Const. Eng., Const. & Mat. Sampling & Insp. & Claims 12/04/18 5 years \$3,000,000.00 21.00% 21.00% \$630,000.00 21.00% \$630,000.00 21.00% \$630,000.00 21.00% \$630,000.00 21.00% \$630,000.00 21.00% \$630,000.00 21.00% \$630,000.00 21.00% \$630,000.00 21.00% \$630,000.00 21.00% \$630,000.00 21.00% \$630,000.00 21.00% \$630,000.00 21.00% \$630,000.00 21.00% \$630,000.00 21.00% \$630,000.00 21.00% \$630,000.00 21.00% \$630,000.00 21.00% \$630,000.00 21.00% \$630,000.00 21.00% \$630,000.00 21.00% \$630,000.00 21.00% \$630,000.00 21.00% \$630,000.00 21.00% \$630,000.00 21.00% \$630,000.00 21.00% \$630,000.00 21.00% \$630,000.00 21.00% \$630,000.00 21.00% \$630,000.00 21.00% \$630,000.00 21.00% \$630,000.00 21.00% \$630,000.00 21.00% \$630,000.00 21.00% \$630,000.00 21.00% \$630,000.00 21.00% \$630,000.00 21.00% \$630,000.00 21.00% \$630,000.00 \$630,000.00 \$630,000.00 \$630,000.00 \$630,000.00 \$630,000.00 \$630,000.00 \$630,000.00 \$630,000.00 \$630,000.00 \$630,000.00 \$630,000.00 \$630,000.00 \$630,000.00 \$630,000.00 \$630,000.00 \$630,000.00 \$630,000.00 \$630,000.00 \$630,000.00 \$630,000.00 \$630,000.00 \$630,000.00 \$630,000.00 \$630,000.00 \$630,000.00 \$630,000.00 \$630,000.00 \$630,000.00 \$630,000.00 \$630,000.00 \$630,000.00 \$630,000.00 \$630,000.00 \$630,000.00 \$630,000.00 \$630,000.00 \$630,000.00 \$630,000.00 \$630,000.00 \$630,000.00 \$630,000.00 \$630,000.00 \$630,000.00 \$630,000.00 \$630,000.00 \$630,000.00 \$630,000.00 \$630,000.00 \$630,000.00 \$630,000.00 \$630,000.00 \$630,000.00 \$630,000.00 \$630,000.00 \$630,000.00 \$630,000.00 \$630,000.00 \$630,000.00 \$630,000.00 \$630,000.00 \$630,000.00 \$630,000.00 \$630,00					-							
12A1751 TRC Engineers, Inc. Const. Eng., Const. & Mat. Sampling & Insp. & Claims 12/04/18 5 years 12/07/18	200420000000000000000000000000000000000	PACE AND ADDRESS OF THE PACE A		1 200-200-00-00-00-00-00-00-00-00-00-00-00		3.0451.5686.50.35.358.55.05.38.65						
Far Western Anthropological Research Group, Inc. Cultural Resource Services 12/07/18 5 years \$5,000,000.00 10.00% \$500,000.00 10.00% \$500,000.00 10.00% \$500,000.00 10.00% \$500,000.00 10.00% \$500,000.00 10.00% \$500,000.00 10.00% \$500,000.00 10.00% \$500,000.00 10.00% \$500,000.00 10.00% \$500,000.00 10.00% \$500,000.00 10.00% \$500,000.00 10.00% \$500,000.00 10.00% \$500,000.00 10.00% \$500,000.00 10.00% \$500,000.00 10.00% \$500,000.00 10.00% \$500,000.00 10.00% \$500,000.00 10.00% \$500,000.00 10.00% \$500,000.00 10.00% \$500,000.00 10.00% \$500,000.00 10.00% \$500,000.00 10.00% \$500,000.00 10.00% \$500,000.00 10.00% \$500,000.00 10.00% \$500,000.00 10.00% \$500,000.00 10.00% \$500,000.00 10.00% \$500,000.00 10.00% \$500,000.00 10.00% \$500,000.00 10.00% \$500,000.00 10.00% \$500,000.00 10.00% \$500,000.00 10.00% \$500,000.00 10.00% \$500,000.00 10.00% \$500,000.00 10.00% \$500,000.00 10.00% \$500,000.00 10.00% \$500,000.00 10.00% \$500,000.00 10.00% \$500,000.00 10.00% \$500,000.00 10.00% \$500,000.00 10.00% \$500,000.00 10.00% \$500,000.00 10.00% \$500,000.00 10.00% \$500,000.00 10.00% \$500,000.00 10.00% \$500,000.00 10.00% \$500,000.00 10.00% \$500,000.00 10.00% \$500,000.00 10.00% \$500,000.00 10.00% \$500,000.00 10.00% \$500,000.00 10.00% \$500,000.00 10.00% \$500,000.00 10.00% \$500,000.00 10.00% \$500,000.00 10.00% \$500,000.00 10.00% \$500,000.00 10.00% \$500,000.00 10.00% \$500,000.00 10.00% \$500,000.00 10.00% \$500,000.00 10.00% \$500,000.00 10.00% \$500,000.00 10.00% \$500,000.00 10.00% \$500,000.00 10.00% \$500,000.00 10.00% \$500,000.00 10.00% \$500,000.00 10.00% \$500,000.00 10.00% \$500,000.00 10.00% \$500,000.00 10.00% \$500,000.00 10.00% \$500,000.00 10.00% \$500,000.00 10.00% \$500,000.00 10.00% \$500,000.00 10.00% \$500,000.			+ · · · · · · · · · · · · · · · · · · ·									
Associated Civil & Transportation Consulting Engineers, Inc. dba Advanced Civil Technologies Projects on SR-1 AECOM Technical Services, Inc. Brown and Caldwell Stanton Construction Services Brown and Caldwell Stanton Constructability Services, LLC Independent Cost Estimating Services 12/28/18 3 years \$5,000,000.00 1.00% \$3,274,500.00 59.00% \$3,274,500.00 13.00% \$650,000.00 13.00% \$650,000.00 0.00 13.00% \$650,000.00 0.00 0.00 0.00 0.00 0.00 0.00												
Projects of SR-1 Projects of							10.00 %	10.00 %	φουσ,σοσ.σσ	10.00%	φοσο,σσσ.σσ	
Action Services 12/21/18 3 years \$3,000,000.00 13.00% \$650,000.00 13.00% \$650,000.00 13.00% \$650,000.00 13.00% \$650,000.00 13.00% \$650,000.00 13.00% \$650,000.00 13.00% \$650,000.00 13.00% \$650,000.00 13.00% \$650,000.00 13.00% \$650,000.00 13.00% \$650,000.00 13.00% \$3.952,500.00 13.00% \$3.952,500.00 13.00% \$3.952,500.00 13.00% \$3.952,500.00 13.00% \$3.952,500.00 13.00% \$3.952,500.00 13.00% \$3.952,500.00 13.00% \$3.952,500.00 13.00% \$3.952,500.00 13.00% \$3.952,500.00 13.00% \$3.952,500.00 13.00% \$3.952,500.00 13.00% \$3.952,500.00 13.00% \$3.952,500.00 13.00% \$3.952,500.00 13.00% \$3.952,500.00 13.00% \$3.952,500.00 13.00% \$3.952,500.00 13.00% \$3.952,500.00 13.00% \$3.952,500.00 13.00% \$3.952,500.00 13.00% \$3.952,500.00 13.00% \$3.952,500.00 13.00% \$3.952,500.00 13.00% \$3.952,500.00 13.00% \$3.952,500.00 13.00% \$3.952,500.00 13.00% \$3.952,500.00 13.00% \$3.952,500.00 13.00% \$3.952,500.00 13.00% \$3.952,500.00 13.00% \$3.952,500.00 13.00% \$3.952,500.00 13.00% \$3.952,500.00 13.00% \$3.952,500.00 13.00% \$3.952,500.00 13.00% \$3.952,500.00 13.00% \$3.952,500.00 13.00% \$3.952,500.00 13.00% \$3.952,500.00 13.00% \$3.952,500.00 13.00% \$3.952,500.00 13.00% \$3.952,500.00 13.00% \$3.952,500.00 13.00% \$3.952,500.00 13.00% \$3.952,500.00 13.00% \$3.952,500.00 13.00% \$3.952,500.00 13.00% \$3.952,500.00 13.00% \$3.952,500.00 13.00% \$3.952,500.00 13.00% \$3.952,500.00 13.00% \$3.952,500.00 13.00% \$3.952,500.00 13.00% \$3.952,500.00 13.00% \$3.952,500.00 13.00% \$3.952,500.00 13.00% \$3.952,500.00 13.00% \$3.952,500.00 13.00% \$3.952,500.00 13.00% \$3.952,500.00 13.00% \$3.952,500.00 13.00% \$3.952,500.00 13.00% \$3.952,500.00 13.00% \$3.952,500.00 13.00% \$3.952,500.00 13.00% \$3.952,500.00 13.00% \$3.952,500.00 13.00% \$3.952,500.00 13.00%	12A1756	Engineers, Inc. dba Advanced Civil Technologies	Projects on SR-1	12/21/18	o years	\$3,330,000.00	17.00%	59.00%	\$3,274,500.00	59.00%	\$3,274,500.00	
Stormwater Mitigation Services 12/28/18 Syears \$9,300,000.00 22,00% 42,50% \$3,952,500.00 42,50% \$3,952,500.00 53,002.500.00 53,002.500.00 53,002.500.00 53,002.500.00 53,002.500.00 53,002.500.00 53,002.500.00 53,002.500.00 53,002.500.00 53,002.500.00 53,002.500.00 53,002.500.00 53,002.500.00 53,002.500.00 53,002.500.00 53,002.500.00 53,002.500.00 53,002.500.00 53,002.500.00 53,002.500.00 53,002.500.00 53,002.500.00 53,002.500.00 53,002.500.00 53,002.500.00 53,002.500.00 53,002.500.00 53,002.500.00 53,002.500.00 53,002.500.00 53,002.500.00 53,002.500.00 53,002.500.00 53,002.500.00 53,002.500.00 53,002.500.00 53,002.500.00 53,002.500.00 53,002.500.00 53,002.500.00 53,002.500.00 53,002.500.00 53,002.500.00 53,002.500.00 53,002.500.00 53,002.500.00 53,002.500.00 53,002.500.00 53,002.500.00 53,002.500.00 53,002.500.00 53,002.500.00 53,002.500.00 53,002.500.00 53,002.500.00 53,002.500.00 53,002.500.00 53,002.500.00 53,002.500.00 53,002.500.00 53,002.500.00 53,002.500.00 53,002.500.00 53,002.500.00 53,002.500.00 53,002.500.00 53,002.500.00 53,002.500.00 53,002.500.00 53,002.500.00 53,002.500.00 53,002.500.00 53,002.500.00 53,002.500.00 53,002.500.00 53,002.500.00 53,002.500.00 53,002.500.00 53,002.500.00 53,002.500.00 53,002.500.00 53,002.500.00 53,002.500.00 53,002.500.00 53,002.500.00 53,002.500.00 53,002.500.00 53,002.500.00 53,002.500.00 53,002.500.00 53,002.500.00 53,002.500.00 53,002.500.00 53,002.500.00 53,002.500.00 53,002.500.00 53,002.500.00 53,002.500.00 53,002.500.00 53,002.500.00 53,002.500.00 53,002.500.00 53,002.500.00 53,002.500.00 53,002.500.00 53,002.500.00 53,002.500.00 53,002.500.00 53,002.500.00 53,002.500.00 53,002.500.00 53,002.500.00 53,002.500.00 53,002.500.00 53,002.500.00 53,002.500.00 53,002.500.00 53,002.500.00 53,002.500.00 53,002.500.0	04A5574	AECOM Technical Services, Inc.	Construction Services	12/27/18	3 years	\$5,000,000.00	13.00%	13.00%	\$650,000.00	13.00%	\$650,000.00	
53A0228 Stanton Constructability Services, LLC Independent Cost Estimator for University Maze Project 01/08/19 3 years \$1,000,000.00 1.00% \$10,000.00 1.00% \$10,000.00 1.00% \$10,000.00 1.00% \$10,000.00 1.00% \$10,000.00 1.00% \$550,000.00 1.00% \$550,000.00 1.00% \$550,000.00 1.00% \$550,000.00 1.00% \$550,000.00 1.00% \$550,000.00 1.00% \$550,000.00 1.00% \$550,000.00 1.00% \$550,000.00 1.00% \$550,000.00 1.00% \$550,000.00 1.00% \$550,000.00 1.00% \$550,000.00 1.00% \$550,000.00 1.00% \$550,000.00 1.00% \$550,000.00 1.00% \$550,000.00 1.00% \$550,000.00 1.00% \$550,000.00 1.00% \$550,000.00 1.00% \$550,000.00 1.00% \$550,000.00 1.00% \$550,000.00 1.00% \$10,00% \$10,00% \$10,00% \$10,00% \$10,00% \$10,00% \$10,00% \$10,00% \$10,00% \$10,00% \$10,00% \$10,00% \$10,00%	07A4506	Brown and Caldwell		12/28/18	5 years	\$9,300,000.00	22.00%	42.50%	\$3,952,500.00	42.50%	\$3,952,500.00	
59A1072 WSP USA INC. Structure Design Support Services Dist. 4 01/09/19 5 years \$5,000,000.00 4.00% 11.00% \$550,000.00 11.00% \$550,000.00 11.00% \$550,000.00 11.00% \$550,000.00 11.00% \$550,000.00 11.00% \$550,000.00 11.00% \$550,000.00 11.00% \$262,643.40 15.00% \$262,643.40 15.00% \$262,643.40 15.00% \$262,643.40 15.00% \$262,643.40 15.00% \$262,643.40 15.00% \$262,643.40 15.00% \$262,643.40 15.00% \$262,643.40 15.00% \$262,643.40 15.00% \$262,643.40 15.00% \$262,643.40 15.00% \$262,643.40 15.00% \$262,643.40 15.00% \$262,643.40 15.00% \$262,643.40 15.00% \$262,643.40 15.00% \$262,643.40 16.00% 16.00% 16.00% 16.00% 16.00% \$262,643.40 16.00% \$262,643.40 16.00% \$262,643.40 16.00% \$262,643.40 16.00% 16.00% \$262,643.40 16.00% \$262,643.40 16.00% 16.00%	53A0224	Stanton Constructability Services, LLC	Independent Cost Estimating Services	12/28/18	3 years	\$750,000.00	1.00%	1.00%	\$7,500.00	1.00%	\$7,500.00	
03A2847 R.E.Y. Engineers, Inc. Land Surveying Services-Dist. 1 01/10/19 2.5 years \$1,750,956.00 10.00% 15.00% \$262,643.40 15.00% \$262,643.40 06A2498 ICF Jones & Stokes, Inc. Environmental Generalist Services 01/17/19 5 years \$6,725,000.00 10.00% 11.00% \$739,750.00 11.00% \$739,750.00 11.00% \$2,507,000.00 23.00% \$2,507,000.00 23.00% \$2,507,000.00 23.00% \$2,507,000.00 23.00% \$2,507,000.00 23.00% \$2,507,000.00 23.00% \$2,507,000.00 23.00% \$2,507,000.00 23.00% \$2,507,000.00 23.00% \$2,507,000.00 23.00% \$2,507,000.00 23.00% \$2,507,000.00 23.00% \$2,507,000.00 23.00% \$2,507,000.00 23.00% \$2,507,000.00 23.00% \$2,507,000.00 23.00% \$2,507,000.00 23.00% \$2,507,000.00 23.00% \$2,507,000.00 20.00% \$2,507,000.00 20.00% \$2,507,000.00 \$2,507,000.00 20.00% \$2,507,000.00 20.00% \$2,507,000.00 \$2,507,000.00 20.00%	53A0228	Stanton Constructability Services, LLC	Independent Cost Estimator for University Maze Project	01/08/19	3 years	\$1,000,000.00	1.00%	1.00%	\$10,000.00	1.00%	\$10,000.00	
06A2498 ICF Jones & Stokes, Inc. Environmental Generalist Services 01/17/19 5 years \$6,725,000.00 10.0% 11.00% \$739,750.00 11.00% \$739,750.00 07A4516 Parsons Transportation Group, Inc. Multiphase Project Specific Upgrade ADA Ramps 01/18/19 5 years \$10,900,000.00 22.00% 23.00% \$2,507,000.00 23.00% \$2,507,000.00 23.00% \$2,507,000.00 23.00% \$2,507,000.00 20.0% 23.00% \$2,507,000.00 20.0% 20.0% 20.0% 20.0% 20.0% 20.0% 20.0% 20.0% 20.0% 20.0% 20.0% 20.0% 20.0% 20.0% 20.0% 20.0% 20.0% 20.0% 20.0% 20.0% 20.0% 20.0% 20.0% 20.0% 20.0% 20.0% 20.0% 20.0% 20.0% 20.0% 20.0% 20.0% 20.0% 20.0% 20.0% 20.0% 20.0% 20.0% 20.0% 20.0% 20.0% 20.0% 20.0% 20.0% 20.0% 20.0% 20.0% 20.0% 20.0% 20.	59A1072	WSP USA INC.	Structure Design Support Services Dist. 4	01/09/19	5 years	\$5,000,000.00	4.00%	11.00%	\$550,000.00	11.00%	\$550,000.00	
07A4516 Parsons Transportation Group, Inc. Multiphase Project Specific Upgrade ADA Ramps 01/18/19 5 years \$10,900,000.00 22.00% 23.00% \$2,507,000.00 23.00% \$2,507,000.00 23.00% \$2,507,000.00 20.00% 20.00% 20.00% 20.00% 20.00% 20.00% 20.00% 20.00% 20.00% 20.00% 20.00% 20.00% 20.00% 20.00% 20.00% 20.00% 20.00% 20.00% 20.00% 20.00% 20.00% 20.00% 20.00% 20.00% 20.00% 20.00% 20.00% 20.00% 20.00% 20.00% 20.00% 20.00% 20.00% 20.00% 20.00% 20.00% 20.00% 20.00% 20.00% 20.00% 20.00% 20.00% 20.00% 20.00% 20.00% 20.00% 20.00% 20.00% 20.00% 20.00% 20.00% 20.00% 20.00% 20.00% 20.00% 20.00% 20.00% 20.00% 20.00% 20.00% 20.00% 20.00% 20.00% 20.00% 20.00% 20.00% 20.00% 20.	03A2847	R.E.Y. Engineers, Inc.	Land Surveying Services-Dist. 1	01/10/19	2.5 years	\$1,750,956.00	10.00%	15.00%	\$262,643.40	15.00%	\$262,643.40	
11A2880 Kleinfelder, Inc. Hazardous Waste Site Investigation and Design Svcs. 02/11/19 4 years \$6,632,916.00 11.0% \$729,620.76 11.00% \$729,620.76 11.00% \$385,000.00 09A0740 Parsons Transportation Group, Inc. Environmental Generalist and Cultural Resources Svcs. 02/11/19 4 years \$3,500,000.00 10.00% 11.00% \$385,000.00 11.00% \$385,000.00 03A2840 Mark Thomas & Company, Inc. Land Surveying Services-Dist.1 02/19/19 3 years \$1,749,712.00 10.00% \$209,965.44 12.00% \$209,965.44	06A2498	ICF Jones & Stokes, Inc.	Environmental Generalist Services	01/17/19	5 years	\$6,725,000.00	10.00%	11.00%	\$739,750.00	11.00%	\$739,750.00	
11A2880 Kleinfelder, Inc. Hazardous Waste Site Investigation and Design Svcs. 02/11/19 4 years \$6,632,916.00 11.00% \$729,620.76 11.00% \$729,620.76 09A0740 Parsons Transportation Group, Inc. Environmental Generalist and Cultural Resources Svcs. 02/11/19 4 years \$3,500,000.00 10.00% 11.00% \$385,000.00 11.00% \$385,000.00 03A2840 Mark Thomas & Company, Inc. Land Surveying Services-Dist.1 02/19/19 3 years \$1,749,712.00 10.00% \$209,965.44 12.00% \$209,965.44	07A4516	Parsons Transportation Group, Inc.	Multiphase Project Specific Upgrade ADA Ramps	01/18/19	5 years	\$10,900,000.00	22.00%	23.00%	\$2,507,000.00	23.00%	\$2,507,000.00	
09A0740 Parsons Transportation Group, Inc. Environmental Generalist and Cultural Resources Svcs. 02/11/19 4 years \$3,500,000.00 11.00% \$385,000.00 11.00% \$385,000.00 03A2840 Mark Thomas & Company, Inc. Land Surveying Services-Dist.1 02/19/19 3 years \$1,749,712.00 10.00% 12.00% \$209,965.44 12.00% \$209,965.44	11A2880	Kleinfelder, Inc.		02/11/19	4 years	\$6,632,916.00	11.00%	11.0%	The state of the s	11.00%	And an advance and	
03A2840 Mark Thomas & Company, Inc. Land Surveying Services-Dist.1 02/19/19 3 years \$1,749,712.00 10.00% 12.00% \$209,965.44 12.00% \$209,965.44	09A0740	Parsons Transportation Group, Inc.	Environmental Generalist and Cultural Resources Svcs.	02/11/19	4 years	\$3,500,000.00	10.00%	11.00%	\$385,000.00	11.00%	\$385,000.00	
	03A2840	Mark Thomas & Company, Inc.	Land Surveying Services-Dist.1	02/19/19	3 years	\$1,749,712.00	10.00%					
	03A2837	Wood Rodgers, Inc.	Roadway Design	02/22/19	4.5 years	\$19,940,324.00	18.00%	18.00%	\$3,589,258.32	18.00%	\$3,589,258.32	

Federally Funded A&E Contracts Federal Fiscal Year 2019

Awarded contracts: 6

\$32.4 million

Total DBE commitment: \$11.7 million (36.1%)



Contact

Kelly Markham
Caltrans District 7
Small Business Liaison
Kelly.Markham@dot.ca.gov
213.897.0891

